Porous Asphalt Pavement



Ellis Powell, PE

Carolina Asphalt Pavement Association March 2013

Agenda

- Asphalt history
- Asphalt in NC
- Evolution of asphalt in NC and US
- Basic asphalt review
- Porous Asphalt for parking lots

Historic Information

- Around 3,000 B.C.: The first recorded use of asphalt
- 1595: Europeans exploring the New World discovered natural deposits of asphalt. Sir Walter Raleigh described a "plain" (or lake) of asphalt on the island of Trinidad, near Venezuela. He used it for re-caulking his ships.
- **1870:** America's first asphalt pavement was laid in Newark, N.J.



Asphalt in NC


- Over 12 million tons placed annually in NC
- 94% of roads in NC are asphalt
- Produced by NC owned businesses
- Pave while you sleep
- Ride on it in the am
- Long lasting
- Mill and inlay perpetual pavement

Asphalt evolution in NC

- Marshall mix rut problems
- Superpave 1st generation too dry = cracking
- Superpave 2nd generation just right, no rutting or cracking
- Surface, Intermediate and Base mix types
- A,B,C and D mix types
- OGFC mix

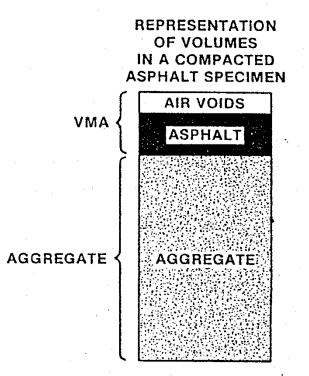
Superpave Asphalt Mix Types

 The pavement structure consists of all courses or layers <u>above</u> the prepared subgrade or foundation.



Asphalt mix components

• Composed of Three Basic Components



1) Asphalt Binder,

2) Aggregates, and

3) Air Voids

Press the Space Bar to Advance to the Next Slide.



Classification and Grading of Paving Asphalts

- 1) Asphalt Binders
 - Performance Graded Asphalts
 - Designated by Grades
 - PG 64 -22
 - Most frequently used in North Carolina
 - The first Number, 64,
 - "High Temperature Grade"
 - Likewise, the second Number 22
 - "Low Temperature Grade"

Superpave Performance Graded Binder Grades

- PG 64 -22 is the Grade most often used in N.C.
- Due to Environmental conditions and Traffic Loading a PG 70 -22 may be selected, and
- On Interstates and Major routes with truck traffic much heavier, a PG 76 -22 could be necessary.

	52	58	64	70	76
-16	52-16	58-16	64-16	70-16	76-16
-22	52-22	58-22	64-22	70-22	76-22
-28	52-28	58-28	64-28	70-28	76-28
-34	52-34	58-34	64-34	70-34	76-34
-40	52-40	58-40	64-40	70-40	76-40
			= Crude O	lil	
		= High Quality Crude Oil			

High Temperature, °C

Low Temperature, °C

Press the Space Bar to Advance to the Next Slide.

Typical Asphalt Binder Contents*

PG 64-22		PG 70-22		PG 76-22	
S 4.75 A	7.0%	S9.5C	6.0%	S 9.5 D S 12.5 D	5.5% 5.0%
SF 9.5 A	6.5%	S 12.5 C	5.5%		0.070
S 9.5 B	6.0%	I 19.0 D	4.7%	OGAFC, Type FC-1 Modified	6.3%
I 19.0 B & C	4.7%			Modilled	
B 25.0 B & C	4.3%				
				OGAFC, Type FC-2 Modified	6.0%
OGAFC, Type FC-1	6.3%			Modified	
PADC, Type P-57	2.3%				
PADC, Type P-78M	3.0%	* By Weight of Total Mix			

Binder Temperatures

Superpave Binder Grade	Mixing Temperature @ Plant
PG 64-22	300° F
PG 70-22	315° F
1070-22	
PG 76-22	335° F

Working temperature is increased on stiffer binders

Press the Space Bar to Advance to the Next Slide.


Typical 'A' or 'B' Mix Route



Typical 'C' Mix Route



Typical 'D' Mix Route



Description of Asphalt Paving Materials / Pavements

–Aggregates

- Generally Classified into Two Groups
 - 1) Coarse Aggregates, and
 - -2) Fine Aggregates
- Normally Constitute 90 96 % by weight of the total mixture

Sources of Aggregates

- Natural Aggregates
 - Pit or Bank-Run Aggregates:
 - River Rock, Gravel, Marble, Natural sand
 - contain smooth rounded particles due to the tumbling action of water.
 - Sands and gravels are cleaned to remove undesirable materials such as clay balls and other debris.
 - Hard to get Density on Asphalt with this type of rock
 - Processed Aggregates:
 - Quarried aggregate or gravel that has been crushed and screened
 - Meets requirement for fractured faces on the stone.
 - More suitable for Asphalt Pavements





Aggregate Stockpile



Environmentally Friendly





RAP, RAS and WMA

- #1 recycled product in US (EPA)
- 100% recyclable
- Most mixes use 15-20% RAP
- Many mixes use 3-5% RAS
- 1.2 million tons WMA placed in NC
- Less energy
- Lower emissions
- GTR

Recycling of Asphalt Pavements



Section 8

Return to Modules Screen

Press the Space Bar to Advance to the Next Slide.

Recycled Aggregate Stockpile



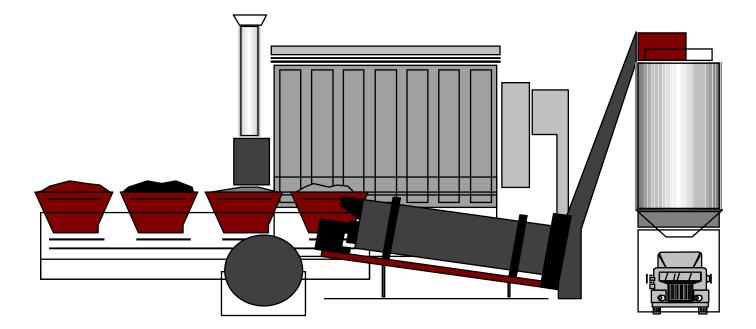
Tear-off Shingle to Recycle



Asphalt Additives

- Anti-strip Additive:
 - Must be a heat stable liquid chemical anti-strip additive to be incorporated into asphalt mixes.
 - Prevents the separation of the asphalt from the aggregate particles (stripping).
 - Blended with the asphalt binder prior to introduction of the binder into the aggregate.
 - All mixes including recycled mixes require an antistrip additive.
 - <u>The technician should always refer to the JMF to determine</u> <u>the type, rate required and the brand specified.</u>

Plant Equipment & Operations



Sections 5 & 6

Return to Modules Screen

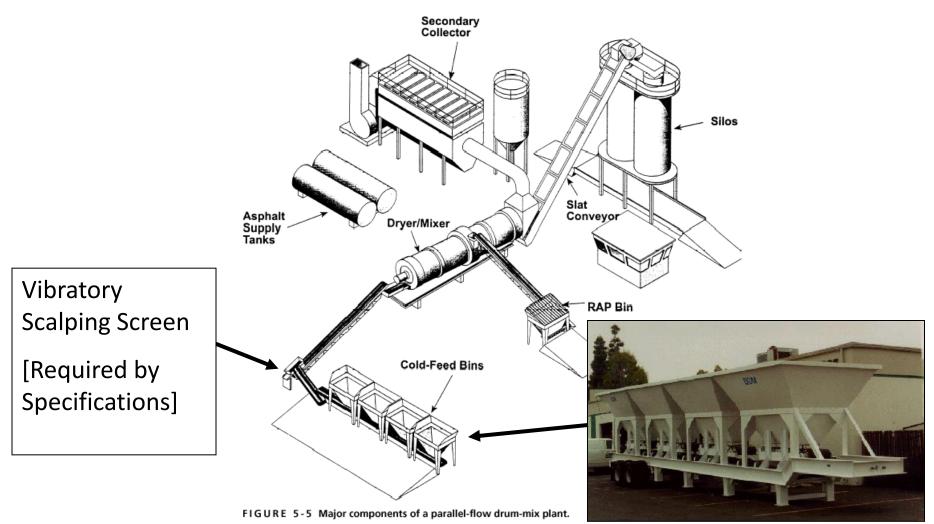
Types of Asphalt Plants

Batch Plant

Drum Plant



Drum Plants





Plant from a distance



Aggregate Bins



On the way to the drum



Entering the drum



Produced and to the silos



Loading the truck




On to the Job



Roadway Placing Operations Equipment Specifications





Tack Application




Trucks arrive at the job



Temperature of the Mix at the Roadway

- The truck should be checked for the temperature requirements by measuring the temperature with a thermometer in the 3/8" hole in the side of the truck bed prior to dumping mix into the paver.
 - Temperature must be within <u>+15°F and -25°F of the</u> temperature specified on the JMF.



Press the Space Bar to Advance to the Next Slide.

Into the paver



Paver hopper



Placing asphalt



Compaction



Checking density



Job well done



OGFC

- Porous mix
- Used to increase friction
- Used to control tire spray
- Polymer liquid
- Long lasting
- Used primarily on high volume routes

OGFC up close



OGFC on US 264



Porous Asphalt for Parking Lots and Recreational Facilities



Parking Lots



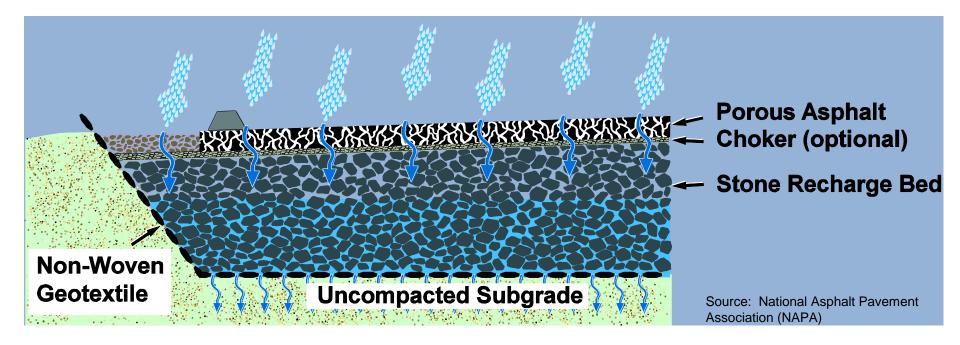


Recreational Facilities





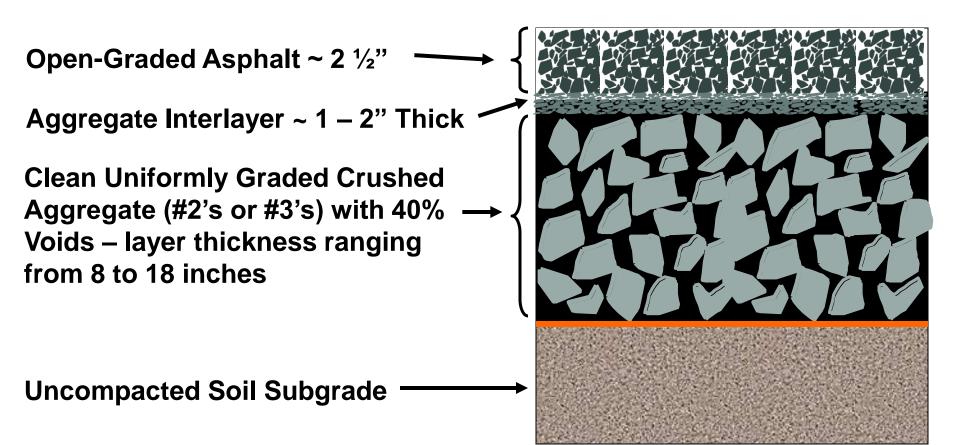
Porous Pavements System





KENTUCKY CONSERVES ON US

Cross Sectional Diagram





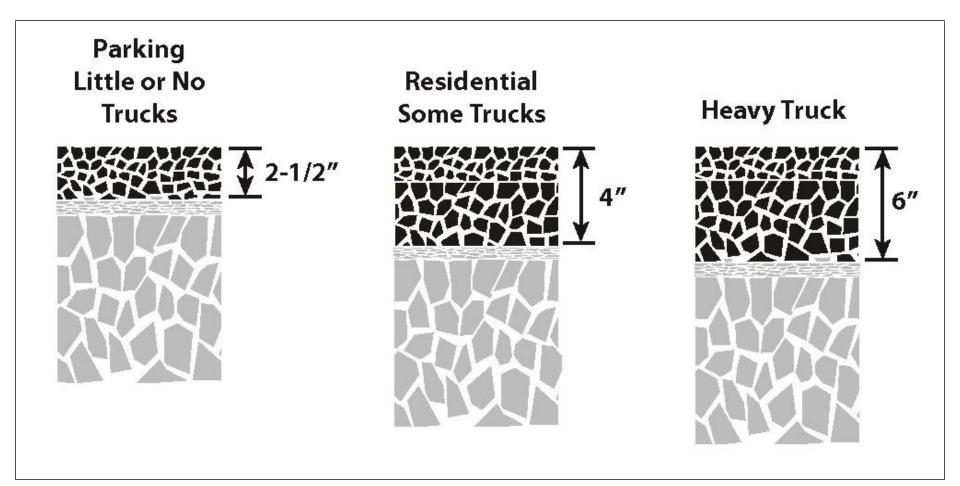
Asphalt Mixture Design

- Utilize an open graded friction course asphalt mixture
 - 16-18 percent air voids
 - High asphalt content
- Bump the PG Binder grade from 64-22 to a PG 76-22 for durability
 - Produce at lower plant temperatures to prevent draindown





Minimum Asphalt Thickness





What about ESALs and CBRs?

- For lightly loaded parking lots many porous pavements will be overdesigned for the anticipated traffic due to the thick layer of stone utilized to store the storm water
- If truck traffic or heavy loads are expected
 - Design these areas separately
 - Consider thickness and mixture types



Bed Excavation







KENTUCKY CONSERVES ON US

Stone Recharge Bed






Aggregates

- Crushed
- Washed
- Single-size
- #2 for recharge bed
 40% void space
- #57 or #9's for choker course





Paving on the Stone Bed





Compaction or "Seating"





Placing Porous Asphalt

- 60 degree F ambient temperature minimum
- Conventional Paving Equipment
- Rolling to much will reduce infiltration

Post Construction

- Limit traffic for 24 hours
 - Open graded mixtures are more tender and may require additional cooling time
- Keep sediment controls in place until vegetation is established
- Don't use sand or ash for snow and ice removal
- Don't seal the parking lot!



Educational Signs

Porous Asphalt

The Parking Lot is Full of Holes

The asphalt covering this section of the parking lot is porous, allowing water to drain through it. Some of the particles usually mixed into asphalt were left out, so that small holes remain in the asphalt pavement. Rain and melting snow drain through these holes down into the layer of stone.

How is it Different Than Regular Asphalt?

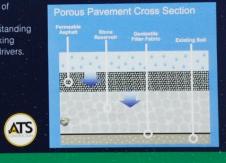
In a regular parking lot, rainwater runs off the pavement, empties into storm sewers, and ends up in creeks, carrying impurities along with it. Porous asphalt allows that rainwater to drain directly below the parking lot. This filters particles and slows the flow of water, reducing the flooding of sewers and

.

.

creeks. Another benefit of porous asphalt is that it lessens the amount of standing water and ice on a parking lot, making it safer for drivers.

PRIKY





Ft. Knox





Porous Pavement Cost Factors

- Additional cost in the excavation (if a cut job)
- Additional cost in thick rock layer
- Porous Asphalt Mixture is more expensive than conventional mixtures due to high asphalt content and PG 76-22
- Low production adds cost
- Annual maintenance

- Don't compare pavement costs alone
- Consider cost and space savings versus retention ponds
- How do you quantify water quality improvements?



Incorrect liquid Overcompaction Not best project application





Curb is not optimal



Better Project

Fayetteville Tech after 5 years



Works but incorrect liquid



Main driveway is standard asphalt



Parking Area Porous



Still functioning after 17 years



Swales benefit water flow and compaction



No curb - preferred
















Unpaved Edges





KENTUCKY CONSERVES ON US

No curb - perferred



Review Major Factors

- Proper Design system and mix (polymer liquid)
- Proper Planning for Construction use a CAPA member, NCDOT asphalt certified plant and technicians – coordinate mix and laydown crews
- Proper Construction site controls & placement
- QC/QA oversight and testing

Proper Maintenance

- Prevent Clogging control debris, maintain landscape areas, keep pavement clean
- Snow Removal Never apply salt or sand, set plow blade higher than pavement
- Repairing Pavement Never use a seal coat, patch porous areas only with porous asphalt.

A Tool for the Toolbox

- Porous Asphalt Pavements offer a good alternative to conventional storm water mitigation
- Properly designed and constructed porous pavements have a history of excellent performance for 20+ years



It Works Well!





Additional Resources

Information Series 131



Porous Asphalt Pavements for Stormwater Management

Design, Construction and Maintenance Guide



POROUS ASPHALT PAVEMENTS

Porous asphalt is an environmentally friendly tool for stormwater management.

In the natural environment, rainfall sinks into soil, filters through it, and eventually finds its way to streams, ponds, lakes, and underground aquifers. The built environment, by way of contrast, seals the surface. Rainwater and snowmelt become runoff which may contribute to flooding. Contaminants are washed from surfaces directly into waterways without undergoing the filtration that nature intended.¹

Stormwater management tools can mitigate the impact of the built environment on natural hydrology. Unfortunately, however, they also can lead to unsound solutions such as cutting down stands of trees in order to build detention ponds.

Porous asphalt pavements allow for land development plans that are more thoughtful, harmonious with natural processes, and sustainable. They conserve water, reduce runoff, promote infiltration which cleanses stormwater, replenish aquifers, and protect streams.

A typical porous pavement has an open-graded surface over an underlying stone recharge bed. The water drains through the porous asphalt and into the stone bed, then, slowly, infiltrates into the soil. Many contaminants are removed as the stormwater passes through the porous asphalt, stone recharge bed, and soils through filtration and microbial action.



Additional Resources cont'd

- CAPA Guide Specification
- CAPA Contractors NCDOT certified plants
- <a>www.carolinaasphalt.org
- Ellis Powell 919-838-8004