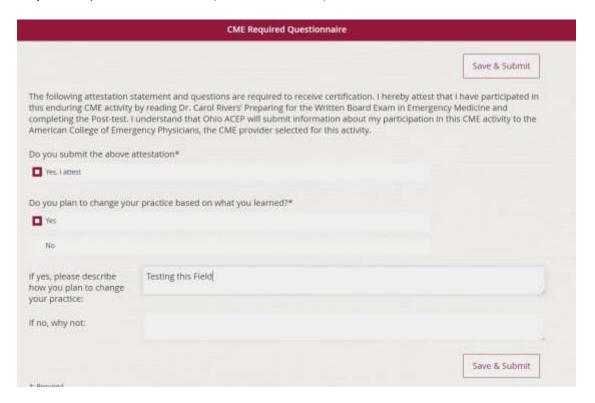
## Directions to claim CME in Rivers' App:

**Step 1:** Take the CME Test – You must score 75% or better in order to receive CME (You can retake the test multiple times if needed)

Step 2: Complete the CME Form (Screenshot below)



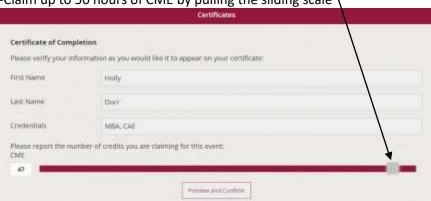
## **Step 3:** Select My Certificate from the homescreen

- If you have completed Steps 1 and 2 it will show:

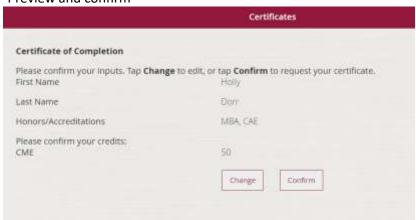


- -Hit Request Certificate
- -Verify your first and last name for your certificate
- -Add credentials


-Claim up to 50 hours of CME by pulling the sliding scale \( \)



-Preview and confirm



-Hit E-mail to Me – it will be sent to the e-mail address you used upon login



-The next time you are in the textbook app your certificate will be available under the My Certificate button.



– If you have NOT completed Steps 1 and 2 you will see an X by the item you need to complete: Example below. Click on the X to take you to the item you need to complete.

